





# Pipeline Insight & Margin Analysis Tools

Steps to Self-Register

Gain critical business insights with a 360-degree view of your Cisco pipeline

#### LOGIN:

https://apps.Netformx.com




#### **Self-Registration Process**

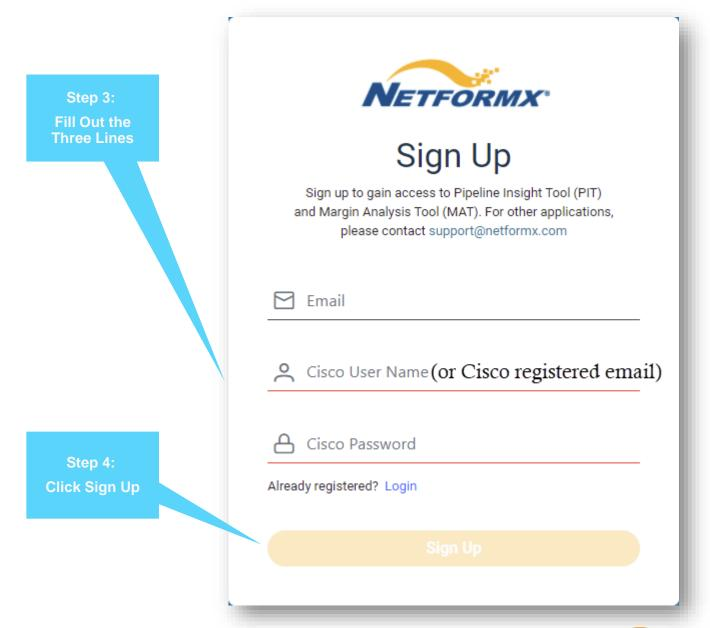
- → To Register for the Netformx Pipeline Insight Tool (PIT), users need to have available:
  - Corporate Email
  - Cisco CCO ID username
  - CCW password
- → Some things to know:
  - Recently the PIT was renamed to "Pipeline Insight Tool", to embrace not only access to Partner incentives but all
    of the insights that are now provided for a 360-degree view of your pipeline.
  - Previously PIT was called "Partner Incentive Tool" so you may see some references that are on the road map for updating.



#### Self-Register for Access to the Pipeline Insight Tool from the Main Login Page

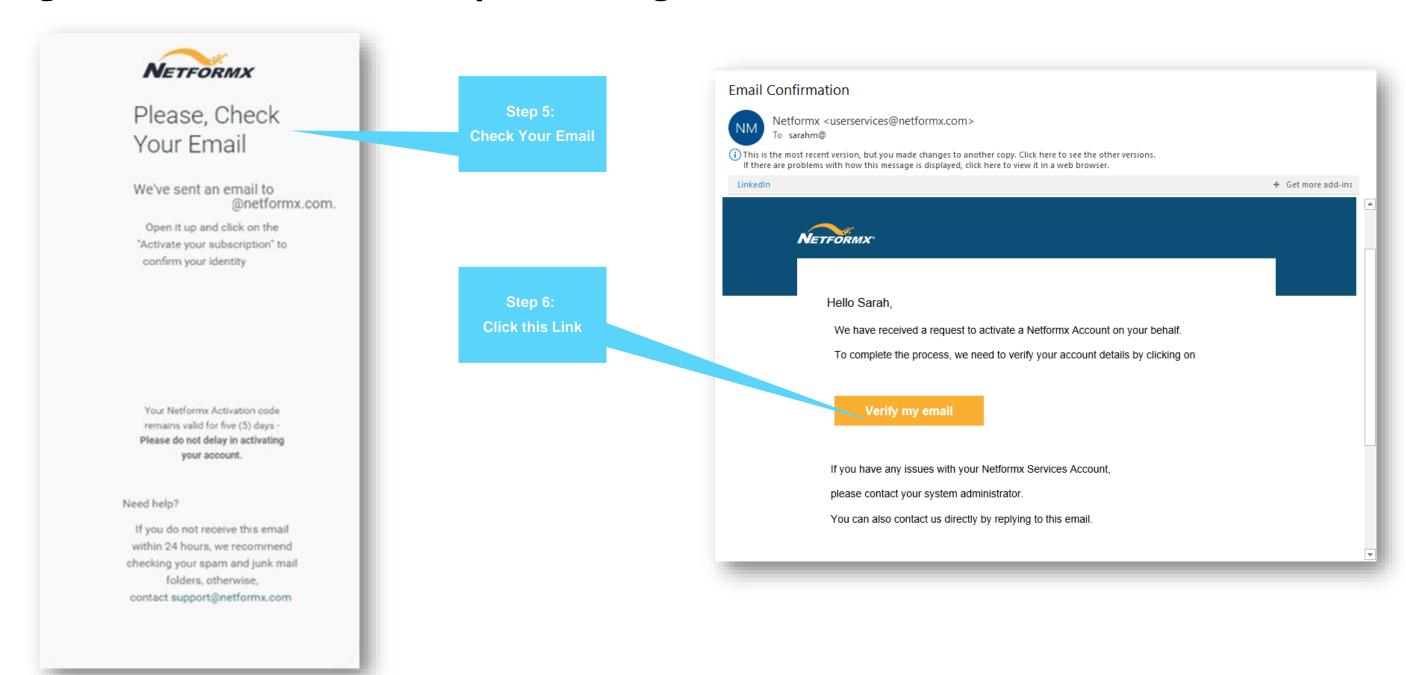
Step 1: Open <a href="https://apps.Netformx.com">https://apps.Netformx.com</a>







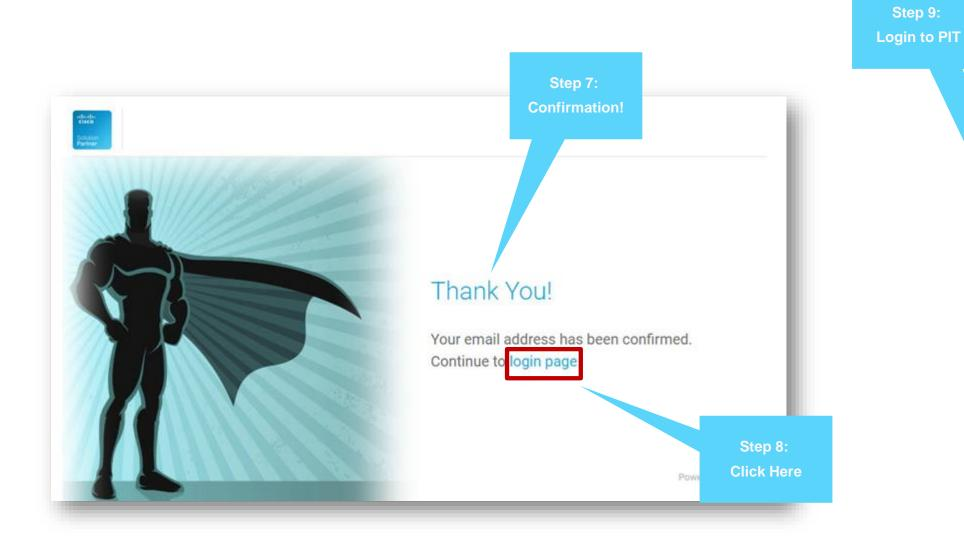
### Self-Register for Access to the Pipeline Insight Tool





### Self-Register for Access to the Pipeline Insight Tool

https://apps.Netformx.com



**N**ETFORMX Login Using Cisco® credentials Cisco User Name Cisco Password Don't have an account yet? Sign up now! Use Netformx Credentials



#### **Resources for Success**

- → TRAINING: Visit "?" in the upper right to access training videos
- → HOT TOPICS: Up-to-date information on changes, interruptions, and workarounds
- → <u>FAQS</u>: Your top product-related questions get answered
- → <a href="#">PRODUCT UPDATES</a>: The latest release information and more

## Need further assistance?

Contact sales@netformx.com

